



MANUFACTURING PMI: THE MOMENTUM HAS EASED DURING JULY 2021

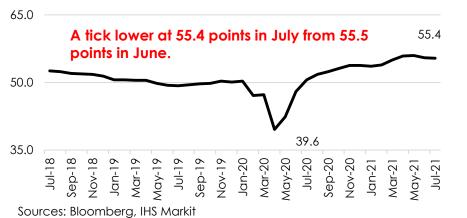
5 August 2021 ECONOMIC RESEARCH

DR. MOHD AFZANIZAM ABDUL RASHID ADAM MOHAMED RAHIM SHAFIZ BIN JAMALUDDIN NOR JANNAH ABDULLAH RAJA ADIBAH RAJA HASNAN

Strictly Private & Confidential

GLOBAL MANUFACTURING REMAINED IN EXPANSIONARY LEVEL ALBEIT AT A SLOWER PACE

J.P. Morgan Global Manufacturing PMI, points



Countries' Manufacturing PMI

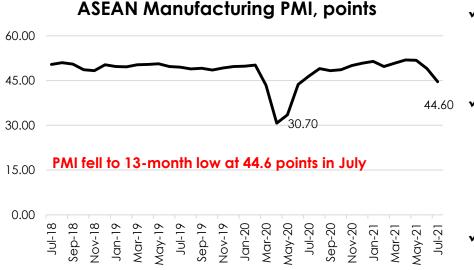
	Manufacturing PMI, points				
	May-21	Jun-21	Jul-21	12-month average	
Global	56.0	55.5	55.4	53.9	
U.S.	62.1	62.1	63.4	57.6	
U.K	65.6	63.9	60.4	57.6	
Germany	64.4	65.1	65.9	60.0	
Eurozone	63.1	63.4	62.8	57.6	
ASEAN	51.8	49.0	44.6	49.4	
Malaysia	51.3	39.9	40.1	48.2	
Thailand	47.8	49.5	48.7	49.2	
Singapore	50.7	50.8	51.0	49.7	
China	52.0	51.3	50.3	52.2	
India	50.8	48.1	55.3	54.4	
Philippines	49.9	50.8	50.4	50.1	

Sources: Bloomberg, IHS Markit

- ✓ The J.P. Morgan Manufacturing Purchasing Manager's Index (PMI) continued to expand during first 7 months this year with the latest reading stood at 55.4 points in July (June: 55.5 points). In addition, advanced economies such as the U.S. and Germany increased further to 63.4 points (June: 62.1 points) and 65.9 points (June: 65.1 points) respectively in July.
- As for ASEAN countries, the PMI tended to underperform as these countries were badly impacted by the surge of Covid-19 cases combined with successive rounds of restriction measures being implemented. For instance, Manufacturing PMI for Malaysia, Indonesia and Thailand contracted at 40.1 points (June: 39.9 points), 40.1 points (June: 53.5 points) and 48.7 points (June: 49.5 points) respectively during July.
 - On a different note, Singapore and Philippines were the only two ASEAN countries that recorded positive growth in July at 51.0 points (June: 50.8 points) and 50.4 points (June: 50.8 points).
- ✓ These demonstrates the economic recovery remains uneven with businesses have become wary on the state of the economic conditions.



GLOBAL MANUFACTURING REMAINED IN EXPANSIONARY LEVEL ALBEIT AT A SLOWER PACE (CONT'D)



Index Summary:

Index	Jun-21	Jul-21	Interpretation	
PMI	55.5	55.4	Improvement, slower rate	``
Output	54.4	54.3	Growth, slower rate	_ ,
New Orders	55.7	55.3	Growth, slower rate	_
News Export Orders	53.2	52.7	Growth, slower rate	_ \
Future Output	66.1	64.2	Growth expected, weaker sentiment	_
Employment	52.6	52.7	Growth, faster rate	-
Input Prices	70.7	71.2	Inflation, faster rate	-
Output Prices	60.8	60.3	Inflation, slower rate	-
				-

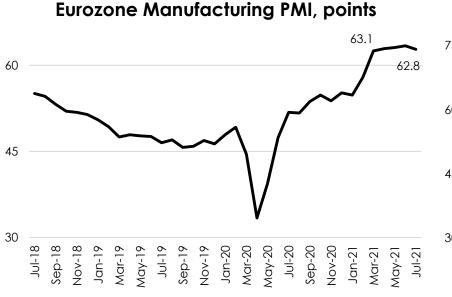
Source: IHS Markit

- ✓ Generally, global output and new orders remained on the positive note but the momentum has eased notably in few countries such as the U.K., France and China.
- ✓ Nevertheless, the U.S. and Germany continued to record stronger growth in output and new order while intense supply chain pressures remained apparent in July amid pent-up demand. These factors are driving up the input prices in light of scarce material supply.
- On the other hand, production activities in ASEAN countries shrank at a fastest pace since May last year on the back of ongoing restriction measures which severely weighed on the business activities.
- In light of this, the manufacturers have trimmed staff levels as business confidence remained subdued.
- As such, growth in manufacturing appears somewhat mixed while the Delta variant wave in ASEAN could put a lid on production capacity in coming months.

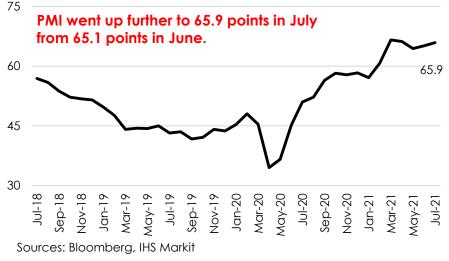
BANK ISLAM

MANUFACTURING PMI- ADVANCED COUNTRIES

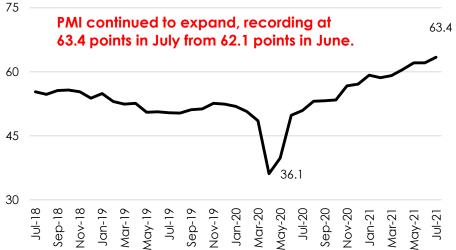




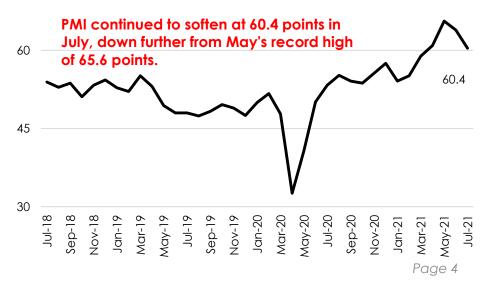
Germany Manufacturing PMI, points



The U.S. Manufacturing PMI



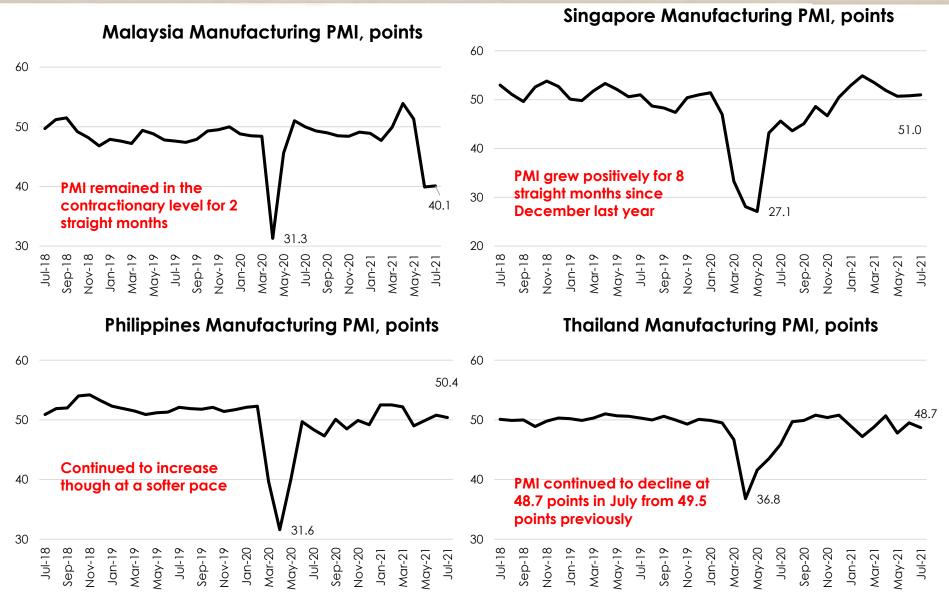
The U.K. Manufacturing PMI, points



ECONOMIC RESEARCH

MANUFACTURING PMI- ASEAN COUNTRIES





Sources: Bloomberg, IHS Markit

ECONOMIC RESEARCH

OUR VIEW



- ✓ Supply chain clog- Manufacturing activities are likely to moderate in medium term as supply chain constraints stymied growth while decline in new order is more pronounce in ASEAN as ongoing restriction measure have weigh on the production capacity. In addition, this challenging operating environment heavily hit on the business confidence and hint further weakness in the coming months.
- Surge in Delta variant cases

 The Delta variant which is more transmissible has caused many countries to report higher infection cases and renewed lockdown measures. Therefore, consumer spending is bound to falter while restrictions bite would cloud business sentiment in the medium term.
- ✓ However, vaccinations are picking up- Fortunately, vaccination rate continues to rise across the globe with daily vaccinations 7-day smoothed went up to 42.0 millions doses on 3 August compared to 39.4 million doses at the end of July and this should help to curtail the outbreak.
- ✓ Businesses and households needs to adjust to new circumstances- Following successive rounds of Covid-19-related measures that have been implemented, business and household must be agile to this changing environment. They have to come up with strategies to enhance operational efficiency and productivity level as the Covid-19 is likely here with us for a longer period of time.
- ✓ Malaysia's economic recovery is likely to pick up from October onwards- All adults in Malaysia is expected to receive at least one dose of vaccine in August and will be fully vaccinated by October this year. Therefore, it would allow the National Recovery Plan (NCP) to move to the next phase of the plan and allow the government to ease the restriction measures.
- Target to fully vaccinate population year-end in Malaysia is plausible The vaccination progress in the country has been very encouraging with latest daily vaccine doses administered surpassing over 500,000 doses. Therefore, the 80.0% vaccination target under the National Immunisation Programme (NIP) is likely to be achieved.
- Source of the economy and the Covid-19 development. Hence, the situation is very fluid and we cannot totally ruled out should BNM decides to deliver additional reduction in policy rates.

DISCLAIMER



Produced and issued by BANK ISLAM MALAYSIA BERHAD (Bank Islam) for private circulation only or for distribution under circumstances permitted by applicable laws. All information, opinions and estimates contained herein have been compiled or arrived at based on sources and assumptions believed to be reliable and in good faith at the time of issue of this document. This document is for information purposes only and has no regard to the specific investment objectives, financial situation or particular needs of any specific recipient. No representation or warranty, expressed or implied is made as to its adequacy, accuracy, completeness or correctness. All opinions and the content of this document are subject to change without notice and may differ or be contrary to opinions expressed by other business areas or groups of Bank Islam as a result of using different assumptions and criteria. No part of this document may be used, reproduced, distributed or published in any form or for any purpose without Bank Islam's prior written permission.



Assuring Trust. Delivering Value.

Thank You