

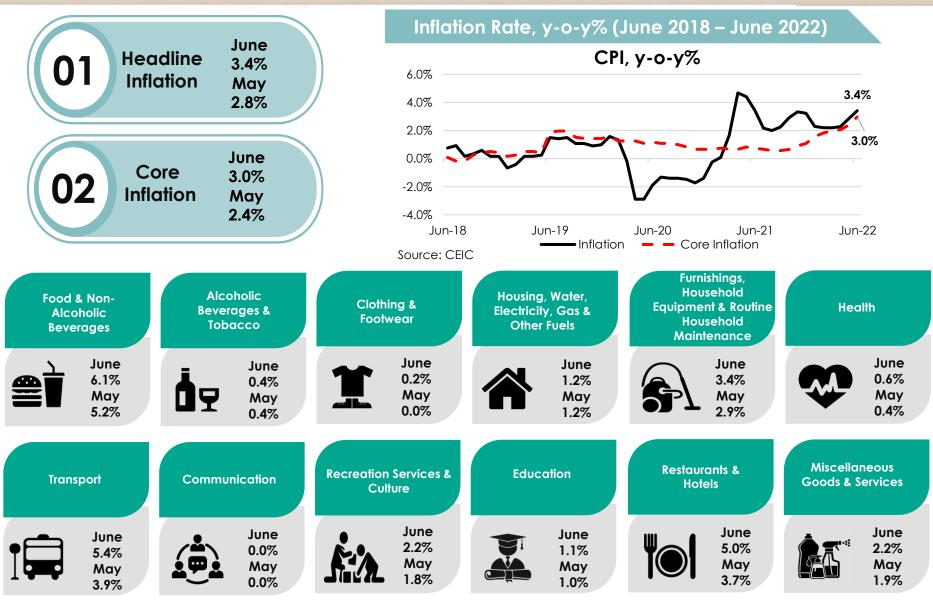


### INFLATION ACCELERATED AGAIN IN JUNE

#### 23 JULY 2022 ECONOMIC RESEARCH

DR. MOHD AFZANIZAM ABDUL RASHID SHAFIZ BIN JAMALUDDIN NOR JANNAH ABDULLAH RAJA ADIBAH RAJA HASNAN

#### INFLATION HIT 3.4% DURING JUNE, THE HIGHEST SINCE JUNE LAST YEAR BANK ISLAM



Sources: CEIC, DOSM

ECONOMIC RESEARCH

#### FOOD PRICE CONTINUES TO BE THE MAIN DRIVER FOR HIGHER **INFLATION RATE**



	Weight	Jan-22	Feb-22	Mar-22	Apr-22	May-22	Jun-22	1Q2022	2Q2022	1H2021	1H2022
Consumer Price Index	100.0%	2.3%	2.2%	2.2%	2.3%	2.8%	3.4%	2.2%	2.8%	2.3%	2.5%
Food & Non-Alcoholic Beverages	29.5%	3.6%	3.7%	4.0%	4.1%	5.2%	6.1%	3.8%	5.1%	1.5%	4.5%
Alcoholic Beverages & Tobacco	2.4%	0.4%	0.4%	0.5%	0.5%	0.4%	0.4%	0.4%	0.4%	0.7%	0.4%
Clothing & Footwear	3.2%	-0.3%	-0.2%	-0.3%	-0.2%	0.0%	0.2%	-0.3%	0.0%	-0.4%	-0.1%
Housing, Water, Electricity, Gas & Other Fuels	23.8%	0.7%	0.8%	0.9%	0.8%	1.2%	1.2%	0.8%	1.1%	1.2%	0.9%
Furnishings, Household Equipment & Routine Household Maintenance	4.1%	3.1%	3.2%	3.0%	2.7%	2.9%	3.4%	3.1%	3.0%	1.2%	3.1%
Health	1.9%	0.3%	0.5%	0.2%	0.2%	0.4%	0.6%	0.3%	0.4%	0.6%	0.3%
Transport	14.6%	6.0%	3.9%	2.6%	3.0%	3.9%	5.4%	4.2%	4.1%	10.8%	4.2%
Communication	4.8%	0.0%	0.0%	0.0%	0.0%	0.0%	0.0%	0.0%	0.0%	0.0%	0.0%
Recreation Services & Culture	4.8%	1.2%	1.6%	1.1%	1.3%	1.8%	2.2%	1.3%	1.8%	0.4%	1.6%
Education	1.3%	0.7%	0.7%	0.9%	1.0%	1.0%	1.1%	0.7%	1.0%	0.2%	0.9%
Restaurants & Hotels	2.9%	2.1%	2.6%	2.9%	3.2%	3.7%	5.0%	2.5%	3.9%	0.1%	3.2%
Miscellaneous Goods & Services	6.7%	0.6%	1.1%	1.9%	1.8%	1.9%	2.2%	1.2%	2.0%	1.1%	1.6%
Core CPI		1.6%	1. <b>8</b> %	2.0%	2.1%	2.4%	3.0%	1.7%	2.5%	0.7%	<b>2</b> .1%

Sources: DOSM, CEIC



Malaysia's Consumer Price Index (CPI) increased by 3.4% year-on-year (y-o-y) in June from 2.8% in May (Consensus: 3.2%, Bank Islam: 3.0%).

The main upward pressure was contributed by higher cost of Food & Non-Alcoholic Beverages which surged by 6.1% during the month (May: 5.2%) amid elevated commodity prices.

Similarly, the cost of Transport climbed by 5.4% in June (May: 3.9%) due to the rise in price of Operation of Personal Transport Equipment (June: 6.6% vs. May: 5.4%) in the said month.



In addition, other sub items also caused the upward inflationary pressures in June except for Alcoholic Beverages & Tobacco (June: 0.4% vs. May: 0.4%) and Communication (June: 0.0% vs. May: 0.0%) which remained unchanged during the month.



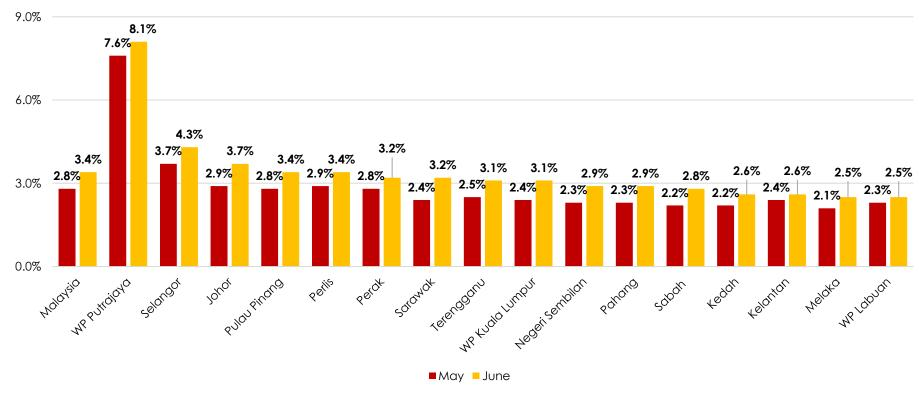
The Core CPI which excludes most volatile items of fresh food, as well as administered prices of good and services maintained its upward trend to 3.0% in June from 2.4% in May.



On a quarterly basis, both headline inflation and core inflation rate rose by 2.8% (1Q2022: 2.2%) and 2.5% (1Q2022: 1.7%) respectively in 2Q2022 as compared to the previous guarter. On the same note, the inflation (1H2022: 2.1% vs. 1H2021: 0.7%) and core inflation (1H2022: 2.1% vs. 1H2021: 0.7%) rate showed the increasing trend during the 1H2022.

#### **CPI BY STATES AND TERRITORIES**



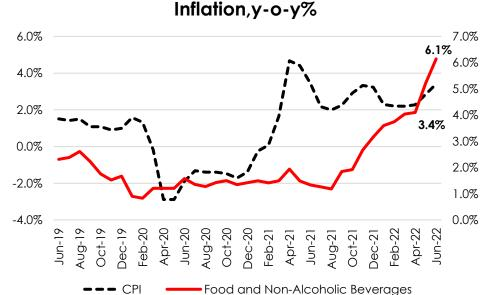


#### CPI by States, y-o-y%

Source: DOSM

- ✓ Based on the above chart, all states recorded higher inflation during June as compared to the previous month. The highest print was recorded in WP Putrajaya (June: 8.1% vs. May: 7.6%), followed by Selangor (June: 4.3% vs. May: 3.7%) in the said month.
- ✓ Meanwhile, WP Labuan (June: 2.5% vs. May: 2.3%) and Melaka (June: 2.5% vs. May: 2.1%) were the two states with the lowest CPI increase in the month of June.

#### **INCREASING IN FOOD PRICE IS LIKELY TO PERSIST IN 2H2022**



Average Chicken Price, RM/kg 10.02 10.5 10.0 9.7 9.5 9.0 8.5 8.0 7.5 Jan-22 Feb-22 Mar-22 Apr-22 May-22 Jun-22 Sep-21 May-21 Oct-21 Nov-21 Dec-21 Aug-21 Jun-21 Jul-21

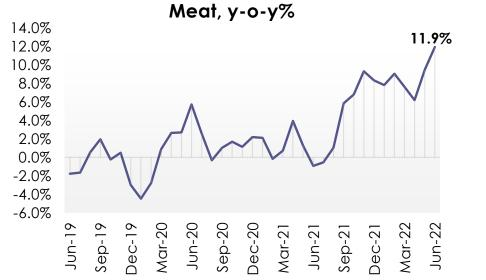
Source: DOSM

ECONOMIC RESEARCH

- Prices of Food and Non-Alcoholic Beverages continued to accelerate in June, rising by 6.1% y-o-y from 5.2% in May.
- ✓ It was the highest since April 2009 (7.5%) due to surge in cost of meat which jumped by double-digit at 11.9% in June from 9.5% previously.
- ✓ Within the sub-indices, price of chicken meat which made up largest share (46.1%) in the group continued to soar by 17.2% in June from 13.4% in May.
- ✓ Apart from that, cost of flour & other cereals grains and eggs have also increased by double-digit at 11.0% (May: 7.3%) and 13.0% (May: 16.3%) respectively in June.
- ✓ Following this, consumers are likely to feel the pinch from higher grocery bills as food prices have become elevated.
- ✓ Hence, the implementation of new retail ceiling price for standard chicken (from RM8.90 to RM9.40 per kilogramme) and eggs (Grade A: RM0.45 each, Grade B: RM0.43 each and Grade C: RM0.41 each) commencing on 1 July should contain the inflation for chicken and eggs in the upcoming months.
- Nevertheless, there is a need to review and revise the blanket subsidy as it will erode government coffer as it is not sustainable in the longer term.



#### FOOD PRICES HAVE BEEN ON UPWARD TREND PRIOR THE ABOLISHMENT OF FOOD SUBSIDY

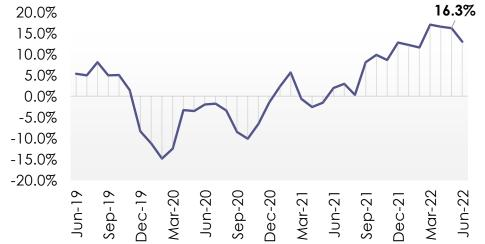


Flour & Other Cereals Grains, y-o-y% 12.0% 11.0% 10.0% 8.0% 6.0% 4.0% 2.0% 0.0% -2.0% Jun-19 Sep-19 Dec-19 Mar-20 Jun-20 Sep-20 Dec-20 Jun-22 Jun-21 Mar-22 Mar-21 Sep-21 Dec-21

CPI: Butter, Fats & Animal Oils, y-o-y%



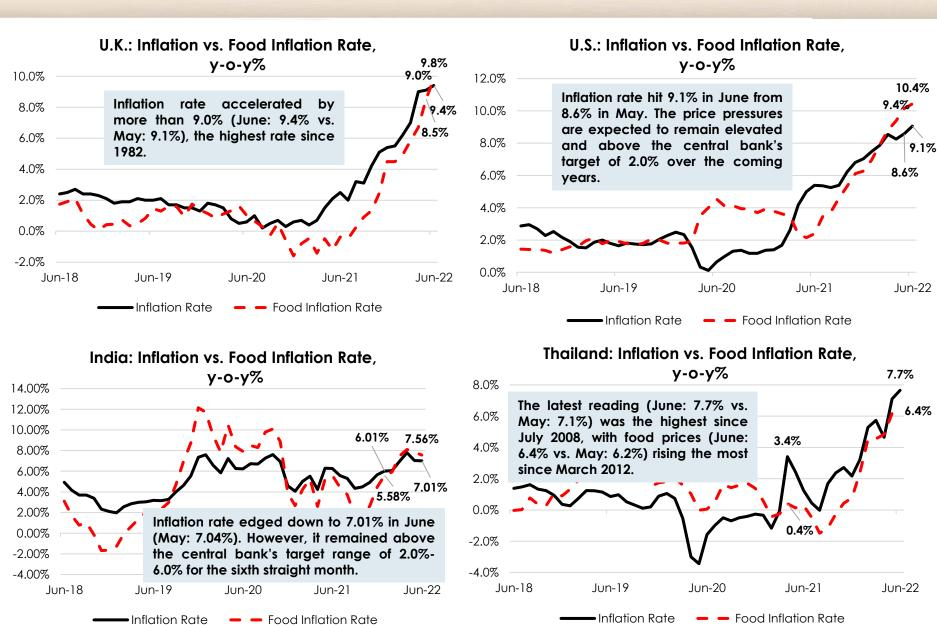
CPI: Eggs, y-o-y%



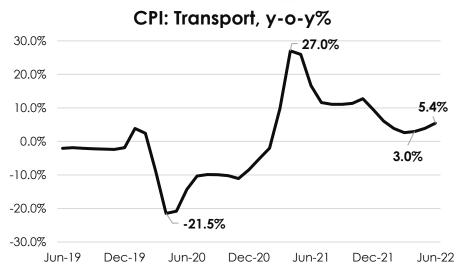
Source: CEIC

#### LIKEWISE, COST OF FOOD IS THE KEY FACTORS FOR SPIKE IN INFLATION ACROSS THE GLOBE

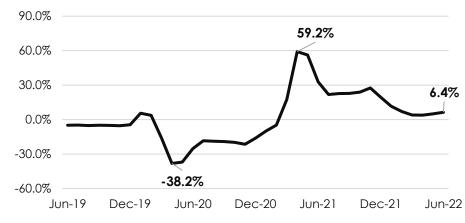


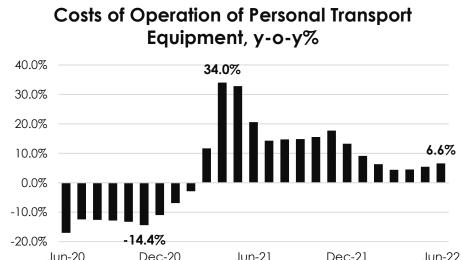


#### COSTS OF TRANSPORT JUMPED BY 5.4% IN JUNE, UNDERPINNED BY HIGHER PRICE FOR OPERATION OF PERSONAL TRANSPORT EQUIPMENT

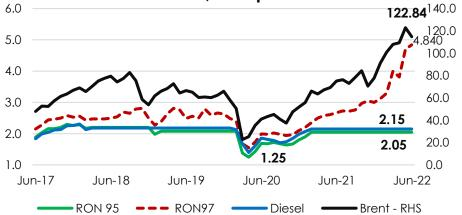


Costs of Fuels & Lubricants For Personal Transport Equipment, y-o-y%





Malaysia's Fuel Prices, RM per litre vs. Brent Price, USD per barrel



Source: CEIC

While the government is considering other alternative means for dishing out subsidies such as targeted petrol subsidies, the pivoting would likely to intensify the inflationary pressures moving forward.

ECONOMIC RESEARCH

## OUR VIEW – THE CENTRAL BANK IS EXPECTED TO CONTRACT THE MONEY SUPPLY IN A BID TO BRING DOWN THE INFLATION

- Cost pass-through to end-consumers will be more prevalent during 2H2022 Costpush inflation continued to persist due to supply shortages particularly for raw materials and higher prices for production. Thus far, Producer Price Index (PPI) for manufactured food products have been increasing with a double-digit growth for the fifteenth straight month (May: 19.3% vs. April: 18.1%) since March last year. As such, we foresee that businesses have more pricing power at the moment, making price hikes inevitable.
- ✓ Apart from that, the removal of subsidies for bottled cooking oil which took effect on 1 July could heighten the inflationary pressures. While the inflation rate in Malaysia is seen to be "under control", the lower income earners are expected to be worst off given that the big chunk of their budget goes into food related consumption.
- ✓ All in all, we maintained our CPI growth forecast of 3.5% in 2022 (2021: 2.5%) as the cost of food, as well as labour shortages are expected to be the main underpinning factors for higher inflation. Following this, we expect Bank Negara Malaysia's (BNM) tightening cycle would continue at a measure and gradual pace. Hence, our latest Overnight Policy Rate (OPR) projection is set to be at 2.75% (previously made in May: 2.25%) by the end of the year and would be further increased to 3.25% in 2023.

BANK ISLA

#### DISCLAIMER



Produced and issued by BANK ISLAM MALAYSIA BERHAD (Bank Islam) for private circulation only or for distribution under circumstances permitted by applicable laws. All information, opinions and estimates contained herein have been compiled or arrived at based on sources and assumptions believed to be reliable and in good faith at the time of issue of this document. This document is for information purposes only and has no regard to the specific investment objectives, financial situation or particular needs of any specific recipient. No representation or warranty, expressed or implied is made as to its adequacy, accuracy, completeness or correctness. All opinions and the content of this document are subject to change without notice and may differ or be contrary to opinions expressed by other business areas or groups of Bank Islam as a result of using different assumptions and criteria. No part of this document may be used, reproduced, distributed or published in any form or for any purpose without Bank Islam's prior written permission.



Assuring Trust. Delivering Value.

# **Thank You**